Mercedes-Benz Places BINGHATTI

Fact sheet

Developer name

Binghatti Developers

Project name

Mercedes-Benz Places | Binghatti

Location

Downtown Dubai

Ownership

Freehold

Property type

Residential Hyper-Tower

Suite types (Level 12 to 52)

Level 12-31 (1,837 - 2,534 sq.ft) 2 Bedroom 3 Bedroom Level 34-52 (2,620 - 3,285 sq.ft)

Penthouses (level 55-66)

4 Bedroom Penthouse

Level 55-58 (3,662 - 4,007 sq.ft)

5 Bedroom Penthouse

Level 59-61 (6,578 - 7,182 sq.ft)

5 Bedroom Duplex Penthouse 6 Bedroom Triplex Penthouse

Level 62-63 (12,475 sq.ft)

Level 64-66 (18,101 sq.ft)

Total number of floors

(3B + G + 5P + 65 Floors)

Number of mechanical floors

Total Number of residential floors

51

Total number of amenities floors

3 + HC + Infinity Pool

Ceiling height

4.2 m (Slab to slab)

Total number of units

150

Building height

341 M

Unit type

Furnished / Unfurnished



Exclusive features and services



SOLAR PHOTOVOLTAIC TECHNOLOGY



CERTIFICATION*



PRIVATE PARKING



ACOUSTIC SYSTEM



SMART SYSTEM

SPA SERVICE



POOL











PODIUM POOL



GYM



CONCIERGE SERVICE



F00D & **BEVERAGE**



VALET **SERVICE**




PARKING ACCESS CARD



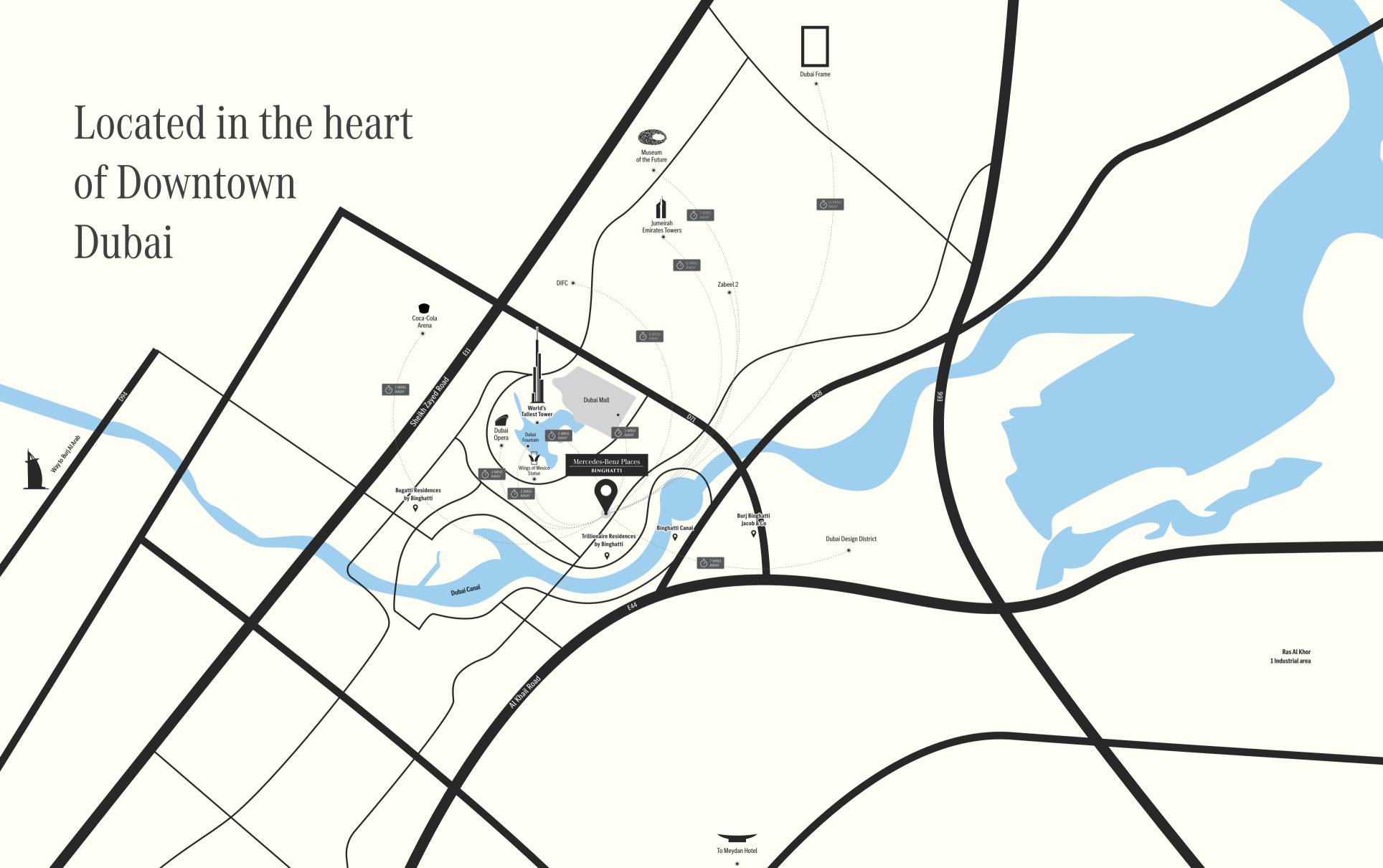
KEEPING



^{*}The Mercedes-Benz Places | Binghatti is aiming to hold a LEED Qualification.









NUMBER OF UNITS **R**

The Mercedes-Benz Pagoda Suite

2 Bedroom Unit

Named after the renowned Mercedes-Benz Pagoda, a symbol of a craftmanship that is both bold and humble in its nature.



2 BEDROOM
TYPE 1

2 BEDROOM
TYPE 2

TOTAL AREA

1,837 sq.ft

TOTAL AREA

2,534 sq.ft



NUMBER OF UNITS

57

The Grand Mercedes Suite

3 Bedroom Unit



3 BEDROOM TYPE 1

MINIMUM TOTAL AREA

2,620 sq.ft

MAXIMUM TOTAL AREA

2,710 sq.ft

3 BEDROOM TYPE 2

MINIMUM TOTAL AREA

3,178 sq.ft

MAXIMUM TOTAL AREA


3,285 sq.ft



The Mercedes-Benz Vision One-Eleven Penthouse

4 Bedroom Unit

Named after the one and only Mercedes-Benz Vision One-Eleven: iconic, legendary, and indisputably game-changing.



4 BEDROOM PENTHOUSE TYPE 1

MINIMUM TOTAL AREA

3,662 sq.ft

MAXIMUM TOTAL AREA

4,007 sq.ft



The Mercedes-Benz Gullwing Penthouse

5 Bedroom Penthouse

Named after the memorable Mercedes-Benz 300 SL Gullwing, the 5-bedroom penthouse manifests the same pre-eminent experience of the acclaimed automobile.



5 BEDROOM
PENTHOUSE TYPE-A

5 BEDROOM
PENTHOUSE TYPE-B

5 BEDROOM
PENTHOUSE TYPE-C

TOTAL AREA

7,182 sq.ft

TOTAL AREA

6,891 sq.ft

TOTAL AREA

6,578 sq.ft



The Mercedes-Benz Vision EQ Silver Arrow Penthouse

The Duplex Penthouse

Named after the groundbreaking Mercedes-Benz Vision EQ Silver Arrow, the Duplex Penthouse echoes the same exalting moments of this legend.



5 BEDROOM DUPLEX PENTHOUSE

TOTAL AREA

12,475 sq.ft



The Mercedes-Benz Uhlenhaut Coupé Penthouse

The Triplex Penthouse


Remarkable. Exceptional. Sensational. In a tribute to the most valuable car in history, the Triplex Penthouse at the height of the hyper-tower pays homage to the legendary automobile by creating an inexplicable experience of living.

6 BEDROOM TRIPLEX PENTHOUSE

TOTAL AREA

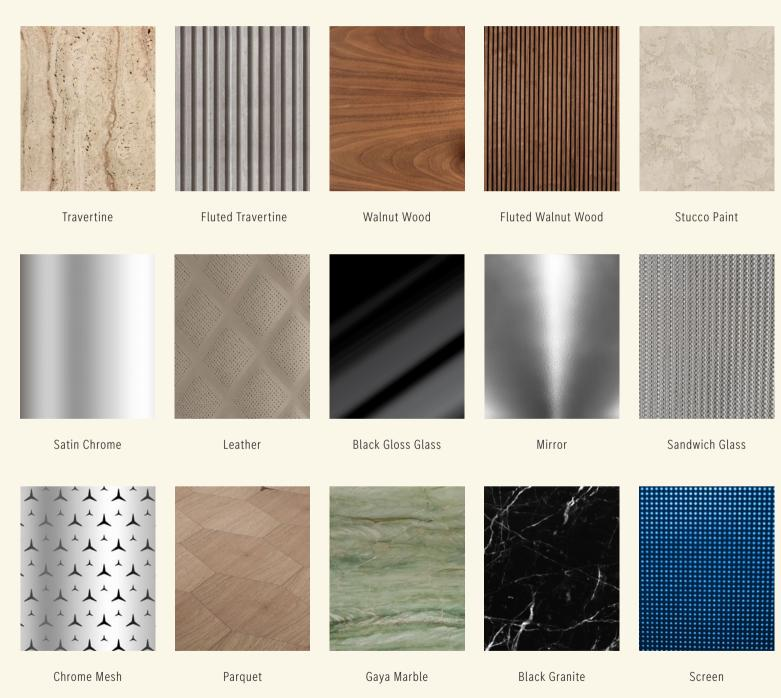
18,101 sq.ft







Conspicuous dexterity

A selection of the finest materials, seamlessly integrated







Mercedes-Benz Places BINGHATTI